



















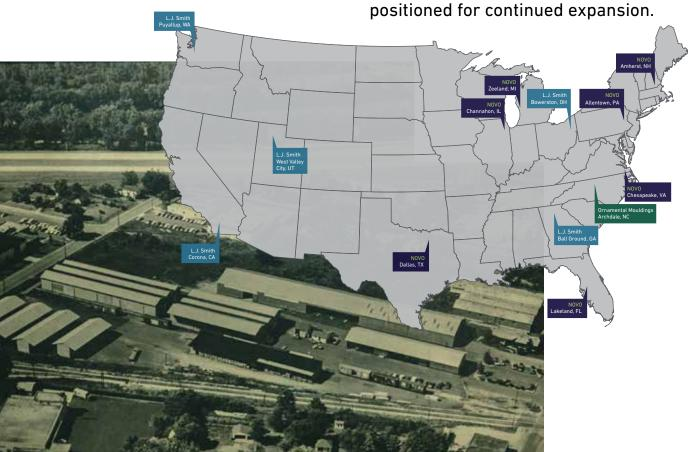
MOULDINGS | SHEET GOODS | BOARDS | EXTERIOR MILLWORK
AMHERST DISTRIBUTION CENTER

# OUT STORY

#### **DEEP ROOTS. HIGH STANDARDS. BRIGHT FUTURE.**

Founded in 1946, Novo Building Products (previously known as Empire Moulding & Millwork) has grown into one of the largest millwork distribution and manufacturing

companies in the United States. With a geographic footprint that touches the majority of the eastern half of the United States, Novo Building Products is positioned for continued expansion.



# OUT FAMILY

# NOVO BUILDING PRODUCTS IS PROUD TO BE PART OF THE ADENTRA FAMILY.



Novo Building Products is an industry leading manufacturer and distributor of mouldings, stair parts, doors, and specialty building products. We serve building material dealers (lumberyards), door shops, retail home centers, and millwork manufacturing partners throughout the United States and parts of Canada and Mexico.

Learn more at NOVOBP.COM.

ADENTRA is one of North America's largest distributors of architectural-grade building and millwork products to the residential and commercial construction industries. Adentra currently operates a network of 86 distribution and fabrication facilities in North America consisting of five industry leading distribution brands: Hardwoods Specialty Products, Mid-Am Supply, Frank Paxton Lumber Company, Rugby Architectural Building Products, and Novo Building Products.

Learn more at **ADENTRAgroup.com**.









Style is individual, personal, and unique. Make your room a reflection of you...

# DISTINGUISH YOUR STYLE





INSPIRATION	5-11
DECORATIVE MOULDING	12-14
BUILDUPS	15
PRO PORTAL SIGN-UP	16
CUSTOM MANUFACTURING	17
BOARDS	18
SHEET GOODS	19-21
CASING	22-25
BASE CAP	26

BASE	26-29
CROWN	30-32
WAINSCOTING   SHIPLAP	33
BACK BAND   STOPS   WALL RAIL	34
CHAIR RAILS   JAMBS WINDOW & DOOR MISC	35
GENERAL PURPOSE	36
TURNCRAFT COLUMNS	37
MOULDING INDEX	38
QUALITY PARTS LISTING	39



The mouldings listed may not be as shown in the image but are represented to achieve a similar style or look:

**041** Crown | **1x4** Primed Board | **B200** Casing **738** Base | **163** Base Cap

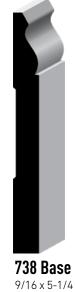
#### **Traditional**

Ranch, Classic, Colonial, Early American, Inviting & Timeless...

Traditional Mouldings enhance any home style from Midwestern, Early American to Coastal. They blend perfectly with the classic style furnishing and timeless building materials of today. NOVO has a vast selection of traditional style mouldings to match and enhance your own unique style.









**163 Base Cap**11/16 x 1-3/8



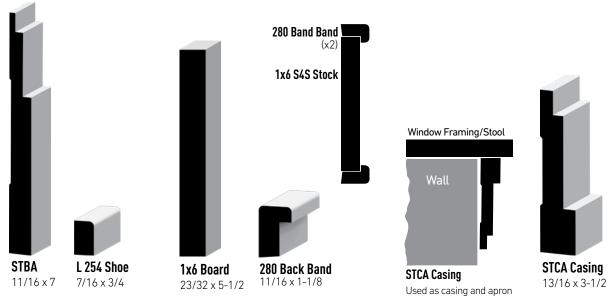
The mouldings listed may not be as shown in the image but are represented to achieve a similar style or look:

STCA Casing | Architrave made by: 1x6 S4S & 280 Back Band (x2) STBA Base | L 254 Shoe

#### **Contemporary**

Eclectic, Artistic, Avant-Garde. Full of life, culture, color, texture, unique and found objects, natural and man made materials...

At its core, the word "contemporary" means "of the moment". Sleek & thoughtful, contemporary design spaces often feature a mixture of both straight and elegantly curved lines, which can be seen as a slight nod to this style's art deco roots. Today, the look is defined by curved lines, and embraces minimalistic elements highlighting grays, beiges and shades of white. Although the contemporary trend changes with time, the basic cutting edge simplicity and idealism remains as unique as your vision.





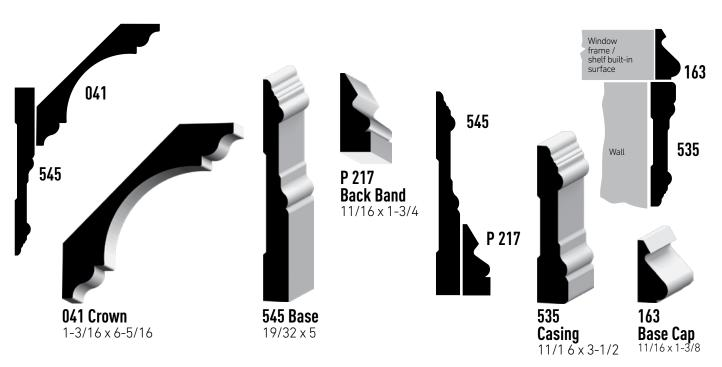
The mouldings listed may not be as shown in the image but are represented to achieve a similar style or look:

Crown Buildup: 041 Crown / LANDE Base Shelf Rail/Chair Buildup: ANDE Casing / 163 Base Cap Base Buildup: LANDE Base / 254 Parting / ANDE Casing

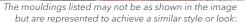
#### Victorian

Glamorous, Ornate, Art Deco, Baroque, Southern Plantation, Colonial Estate...

Victorian Mouldings hearken to the richness of old world artisan builders, craftsman and clothiers that regarded every part of their work a piece of art. It is a style that can transform the bland into a bold statement of line and form. Ornate mouldings can be combined to restore a great Painted Lady or add a subtle flair and richness to add glamour to any room in your home.










G312 Casing w/280 Back Band Casing | B G512 Base | B G100 Shoe SL16 Shiplap | 1x6 Board | 3 BEAM 8 ORRMP 5x5 Faux Beam

#### **Farmhouse**

Farm & cottage, Rustic & Finished, Handcrafted & Milled, Natural & Painted Woods, Sturdy Beams & Headers, Livable Luxury — Frontier Simplicity... work... restore...

Classic, elegant and comfortable, the modern farmhouse decorating is rooted in rustic country charm peppered with warm minimalism. Striking just the right balance of pastoral and refined, modern farmhouse decor emphasizes comfort and casual living with contemporary sensibilities reflective of today's times. NOVO stocks a wide variety of hardwood and primed mouldings, boards, and wall panels from wainscoting, bead-board to shiplap. Combined with faux beams from Ornamental Mouldings to create warm and inviting spaces from cozy to dramatic and inviting for a family gathering.






The mouldings listed may not be as shown in the image but are represented to achieve a similar style or look:

L 432 Casing w/280 Back Band | L 414 E1E Base w/280 Back Band | 126 Shoe L 414 E1E Base w/163 Base Cap | 5 BEAM 8 ORRMP 5x5 Faux Beam

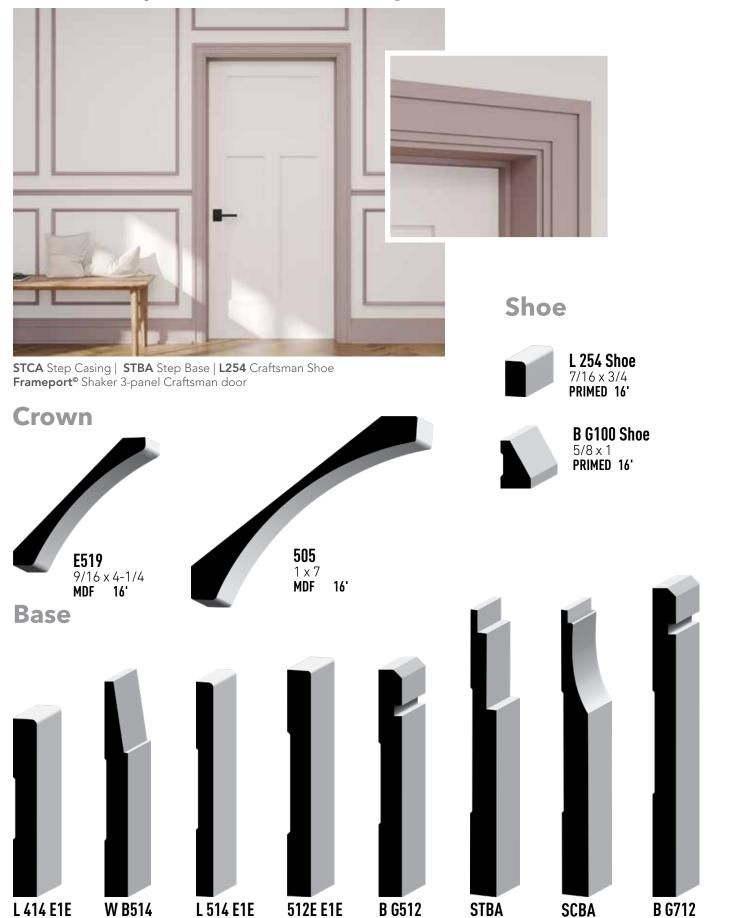
#### Craftsman

Line & Structure, Handcrafted, Architectural, Artisan Craftsman, Modern-Farmhouse, Western Ranch...

Craftsman homes are full of endless detail and character, known for their natural materials, cozy interiors, and wide porches. Patterns and lines show the Arts & Crafts Architectural style through the use of natural woods combined with simple paint schemes. Wainscoting or beadboard detailing, and decorated ceilings with beams will help to give your home that warm feeling.



#### Craftsman | Sleek, Modern, Simple



9/16 x 4-1/4

**PRIMED** 

16'

9/16 x 5-1/4

PRIMED 16'

9/16 x 5-1/4

PRIMED 16'

1/2 x 5-1/2

16'

MDF

9/16 x 5-1/2

PRIMED 16'

11/16 x 7

PRIMED 16'

11/16 x 7

PRIMED 16'

9/16 x 7-1/2

PRIMED 16'

#### **Back Band**



280 Back Band 11/16 x 1-1/8 PRIMED 16'



**452 E2E** 11/16 × 2-1/2 **PRIMED 16**'



L 452 E1E 11/16 x 2-1/2 PRIMED 16' | RL



**472 E2E**9/16 × 2-1/2 **PRIMED 16' PINE RL**19/32 × 2-1/2 **MDF RL** 



**B G312** Bevel Grooved Casing | **B G512** Bevel Grooved Base **L254** Craftsman Shoe | **Frameport**® Shaker 3-panel door



**B G212** 11/16 × 2-1/2 **PRIMED 16'** 




W C312 11/16 × 3-1/2 PRIMED 16'



**SCCA** 13/16 x 3-1/2 **PRIMED 16'** 



**B G312** 11/16 x 3-1/2 **PRIMED 16'** 



L 432 E1E 9/16 x 3-1/2 PRIMED 16'



**STCA** 13/16 x 3-1/2 **PRIMED 16'** 



**SCCA** Scoop Casing | **SCBA** Step Base | **L254** Craftsman Shoe **Frameport®** Shaker 5-panel door

# Decorative Accessories

#### ORNAMENTAL

— DECORATIVE MILLWORK

A NOVO Building Products Company

Expressing a style comes easier and has greater impact when your choices—from ceiling to floor—are all unified. For nearly 100 years, Ornamental Mouldings has been providing distinctive, high-quality millwork to make entire living spaces more beautiful. Our decorative accessory styles inspired by tradition and shaped by the latest trends complement one another for unmatched selection, all in one place.

# Mantels and Floating Shelves

Whenever people enter a room, their eyes instantly take stock of the space. Reward their gaze with our Mantels and Floating Shelves, which marry function with details that convey a discerning sensibility.



Pattern	Product	Н	D	L	Species
3 Ft. Mantel	3WM ORRMP	5	7	36	
4 Ft. Mantel	4WM ORRMP	5	7	48	
5 Ft. Mantel	5WM ORRMP	5	7	60	Rustic maple
6 Ft. Mantel	6WM ORRMP	5	7	72	



3 Ft. Mantel with insert	B 3WM 01 ORRMP	5	7	36	
4 Ft. Mantel with insert	B 4WM 01 ORRMP	5	7	48	Rustic maple
5 Ft. Mantel with insert	B 5WM 01 ORRMP	5	7	60	with aspen insert
6 Ft. Mantel with insert	B 6WM 01 ORRMP	5	7	72	



4 Ft. Mantel	CLAS 4 ORWHW	3 3/4	7 3/4	48	WHW
5 Ft. Mantel	CLAS 5 ORWHW	3 3/4	7 3/4	60	WHW
6 Ft. Mantel	CLAS 6 ORWHW	3 3/4	7 3/4	72	WHW



5 Ft. Mantel	CLAS 5 OROAK	3 ³/ <sub>4</sub>	7 3/4	60	Oak
6 Ft. Mantel	CLAS 6 OROAK	3 3/4	7 3/4	72	Oak

All measurements are in inches. All items are special order. Please call for details.



Farmhouse | OML14B, OML24C | Mantel and Beams

#### **Wood Beams**



Practical elements like ceiling beams and wooden stairs are prime places for expressing your style. Our Wood Beams and Decorative Stair Parts give you the tools to achieve drama or convey delicate detailing.

Pattern	Product	Н	W	L	Species
Prefinished gray beam	3 BEAM 8 ORPGY	3	5	96	Gray WHW
Prefinished gray beam	5 BEAM 8 ORPGY	5	5	96	Gray WHW

Rustic maple beam	3 BEAM 8 ORRMP	3	5	96	Rustic maple
Rustic maple beam	5 BEAM 8 ORRMP	5	5	96	Rustic maple

3 inch metal beam- band/bracket	3 BRKT 5 METAL	3 9/64	1 1/2	6 <sup>7</sup> /16	Metal
5 inch metal beam- band/bracket	5 BRKT 5 METAL	5 <sup>17</sup> /64	1 1/2	6 <sup>5</sup> /16	Metal



All measurements are in inches. All items are special order. Please call for details.



Rustic | BR-0001WM, BEAMGRAY-8WHW5x5, 1248C, 1536, 917PB, 1537

#### **Decorative Boards**



Create an impact that is more than meets the eye. Use our Decorative Boards to express your creativity with combinations that even at first glance speak volumes about your personal style.

Pattern	Product	W	Т	L	Species
Decorative boards	A 1X2 8 MAPLE	1 1/2	7/16	96	Ambrosia Maple
	12X2 8 ORWOK	1 1/2	7/16	96	White Oak
Decorative boards eased edge two	12X2 8 ORPGY	1 1/2	7/16	96	Gray Stain
sides	12X2 8 ORPBK	1 1/2	7/16	96	Black Stain
Decorative boards	A 1X4 8 MAPLE	3 1/2	7/16	96	Ambrosia Maple
Decorative boards	12X4 8 ORWOK	3 1/2	7/16	96	White Oak
Decorative boards eased edge two	12X4 8 ORPGY	3 1/2	7/16	96	Gray Stain
sides	12X4 8 ORPBK	3 1/2	7/16	96	Black Stain
Decorative boards	A 1X6 8 MAPLE	5 1/2	7/16	96	Ambrosia Maple
Decorative boards	12X6 8 ORWOK	5 <sup>1</sup> / <sub>2</sub>	7/16	96	White Oak
Decorative boards eased edge two	12X6 8 ORPGY	5 <sup>1</sup> / <sub>2</sub>	7/16	96	Gray Stain
sides	12X6 8 ORPBK	5 <sup>1</sup> / <sub>2</sub>	7/16	96	Black Stain

All measurements are in inches. All items are special order. Please call for details.



Ceiling

Casing

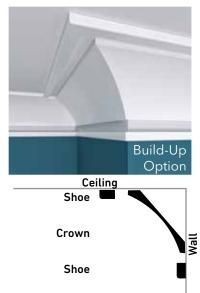
Crown


Shoe


Option

## Combine moulding patterns to create a unique home style.

- Combine crowns, bases, casing, panel moulds, shoe or quarter rounds and more, to create detail, line and pattern.
- Use boards or square stock to build up depth.
- Combine square and eased edges to create richer detail.
- Use moulding with the same style families for a harmonious feel.
- Create completely unique build-ups to fit your own style.

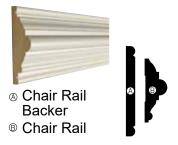












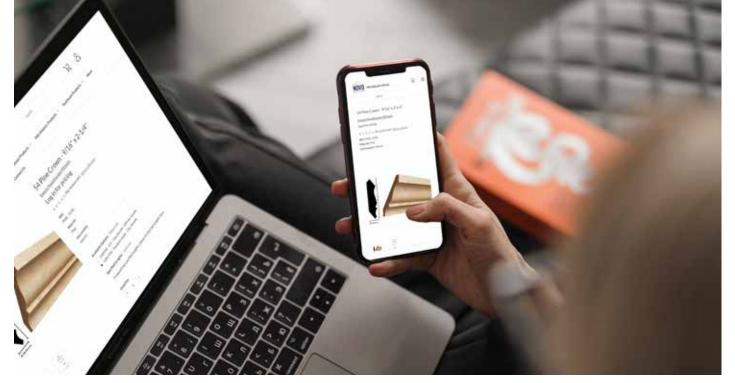
#### Casing











# NOVO Building Products is proud to offer a brand new efficient self-service online portal.



Full access to stocked product pricing



Easily place orders on any desktop or mobile device



Receive order status update



# Follow the steps below to sign up today!

- 1. Locate your Customer Code from the "Ship To" line on your order acknowledgment.
- 2. Navigate to NOVOBP.com. Go to SIGN IN. Select "Create An Account".
- 3. Fill in all fields marked with "Required" and select "Create Account".
- 4. Allow 1 business day for account verification, and then explore the new online portal!





# Quality custom and short run moulding orders with quick turn around!

### Custom Manufacturing on DEMAND

#### **Specs**

- 6-16 ft. lengths (random / clear) Prime available up to 12 ft.
- Profile max = 11-3/4" width
- Minimum run = 3,000 ft. (less than charge can be applied)
- Unique capabilities: rope, dentil, emboss, carving

#### **Material**

- Poplar
- Cypress
- Solid Pine
- Soft Maple
- Red Oak
- Hard Maple
- White Oak
- Ambrosia "Rustic" Maple
- Alder
- Others available upon request and subject to availability

#### **Timing**

- 2-3 days for cost quote and estimated lead time
- Moulding sample or CAD drawing required
- Please contact your Sales Representative

Made in the USA

#### ORNAMENTAL

— DECORATIVE MILLWORK ——

A NOVO Building Products Company





Visit NOVOBP.COM to order NOVO Building Products online



#### **Boards**



<b>CLEAR PINE - F</b>	RADIATA BOARDS	
1X4 RPC	3/4 X 3-1/2	16'
1X6 RPC	3/4 X 5-1/2	16'
1X8 RPC	3/4 X 7-1/4	16'
1X10 RPC	3/4 X 9-1/4	16'
1X12 RPC	3/4 X 11-1/4	16'

FJ PRIMED		
1/2 X 4	1/2 X 3-1/2	16'
1/2 X 6	1/2 X 5-1/2	16'
1 X 2	23/32 X 1-1/2	8'   12'
1 X 3	23/32 X 2-1/2	7'2"   16"
1 X 4	23/32 X 3-1/2	7'6"   16'
1 X 5	23/32 X 4-1/2	16'
1 X 6	23/32 X 5-1/2	16'
1 X 8	23/32 X 7-1/4	16'
1 X 10	23/32 X 9-1/4	16'
1 X 12	23/32 X 11-1/4	16'
5/4 X 4	1-1/16 X 3-1/2	16'
5/4 X 5	1-1/16 X 4-1/2	16'
5/4 X 6	1-1/16 X 5-1/2	16'
5/4 X 8	1-1/16 X 7-1/4	16'
5/4 X 10	1-1/16 X 9-1/4	16'
5/4 X 12	1-1/16 X 11-1/4	16'



POPLAR			
Mini Packs Sold in Unit Quantities Listed Only			Approx. Unit Quantity
M 1X4 POPBD	3/4 X 3-1/2	RL	750'
M 1X5 POPBD	3/4 X 4-1/2	RL	625'
M 1X6 POPBD	3/4 X 5-1/2	RL	500'
M 1X8 POPBD	3/4 X 7-1/4	RL	375'
M 1X10 POPBD	3/4 X 9-1/4	RL	300'
M 1X12 POPBD	3/4 X 11-1/4	RL	250'

PRIMED SOLID	POPLAR		
Mini Packs Sold in Unit Quantities Listed Only			Approx. Unit Quantity
1X4 POPPM	3/4 X 3-1/2	RL	750'
1X6 POPPM	3/4 X 5-1/2	RL	500'
1X8 POPPM	3/4 X 7-1/4	RL	375'
1X10 POPPM	3/4 X 9-1/4	RL	300'
1X12 POPPM	3/4 X 11-1/4	RL	250'

MDF		
1 X 4	11/16 X 3-1/2	16'
1 X 6	11/16 X 5-1/2	16'
1 X 8	11/16 X 7-1/4	16'
1 X 10	11/16 X 9-1/4	16'
1 X 12	11/16 X 11-1/4	16'



HARDWOOD PLYWOOD











PREMIUM SHEETS FOR HUNDREDS OF INTERIOR APPLICATIONS

WIDE SELECTION OF SKU OFFERINGS

DELIVERED ON YOUR NEXT TRUCK ALONG WITH YOUR MOULDING AND MILLWORK



NOVO SKU	SPECIE	THICKNESS (IMPERIAL)	THICKNESS (METRIC)	GRADE	SIZE
BIRCH					
144 8 BCPLY	Domestic Natural WPF	1/4"	N/A	A4	48" x 96"
124 8 BCPLY	Domestic Natural WPF	1/2"	N/A	A1	48" x 96"
344 8 BCPLY	Domestic Natural WPF	3/4"	N/A	A1	48" x 96"
M 524 8 BCPLY	Cabinet Grade White	1/4"	5.2mm	C4	48" x 96"
M 124 8 BCPLY	Cabinet Grade White	1/2"	12mm	C2	48" x 96"
M 184 8 BCPLY	Cabinet Grade White	3/4"	18mm	C2	48" x 96"
OAK					
144 8 OKPLY	Domestic WPF	1/4"	N/A	A4	48" x 96"
124 8 OKPLY	Domestic WPF	1/2"	N/A	A1	48" x 96"
344 8 OKPLY	Domestic WPF	3/4"	N/A	A1	48" x 96"
MAPLE					
T 124 8 MPPLY	White UV 2 sides	1/2" UV2S	N/A	Premium	48" x 96"
T 344 8 MPPLY	White UV 2 sides	3/4" UV2S	N/A	Premium	48" x 96"
344 8 MPPLY	White	3/4"	N/A	Premium	48" x 96"
MERANTI (LAUAN)					
M 274 8 MRPLY	MERANTI	1/8"	2.7mm	OVL/BTR	48" x 96"
M 524 8 MRPLY	MERANTI	1/4"	5.2mm	OVL/BTR	48" x 96"
PINE					
144 8 PNPLY	PINE	1/4"	6.5mm	AC	48" x 96"
384 8 PNPLY	PINE	3/8"	9mm	AC	48" x 96"
124 8 PNPLY	PINE	1/2"	12mm	AC	48" x 96"
584 8 PNPLY	PINE	5/8"	15mm	AC	48" x 96"
344 8 PNPLY	PINE	3/4"	18mm	AC	48" x 96"
784 8 PNPLY	PINE	1"	25mm	AC	48" x 96"

<sup>#</sup> ALL NOVO HARDWOOD PLYWOOD SHEETS MEET OR EXCEED HPVA SPECIFICATIONS



NOVO SKU	SPECIE	THICKNESS (IMPERIAL)	THICKNESS (METRIC)	GRADE	SIZE
TFL (THERMALI	LY FUSED LAMINATE)				
344 8 TFPLY	GOOD 2 SIDE	3/4"	N/A	N/A	49" x 97"
3412 8 TFPLY	EDGE BANDED 1 SIDE	3/4"	N/A	N/A	12" (11-3/4") x 96"
3416 8 TFPLY	EDGE BANDED 1 SIDE	3/4"	N/A	N/A	16" (15-3/4") x 96"
3424 8 TFPLY	EDGE BANDED 1 SIDE	3/4"	N/A	N/A	24" (23-1/4") x 96"



#### Sheet Goods Medium Density Fiberboard

NOVO SKU	SPECIE	THICKNESS (IMPERIAL)	THICKNESS (METRIC)	GRADE	SIZE
FIBERBOARD					
M 554 8 MDPLY	Ultra-Lite MDF	1/4"	5.5mm	N/A	48" x 96"
M 94 8 MDPLY	Ultra-Lite MDF	3/8"	9mm	N/A	48" x 96"
M 124 8 MDPLY	Ultra-Lite MDF	1/2"	12mm	N/A	48" x 96"
M 154 8 MDPLY	Ultra-Lite MDF	5/8"	15mm	N/A	48" x 96"
M 184 8 MDPLY	Ultra-Lite MDF	3/4"	18mm	N/A	48" x 96"
M 254 8 MDPLY	Ultra-Lite MDF	1"	25mm	N/A	48" x 96"

<sup>#</sup>ALL NOVO TFL AND MDF SHEETS ARE TSCA IV COMPLIANT and CARB APPROVED



356 11/16 × 2-1/4 PRIMED 7' | 14' PINE RL 19/32 × 2-1/4 MDF 7' | 14'



351 11/16 × 2-1/2 PRIMED 7'2" | 14' | 16' PINE RL



**366** 11/16 x 2-1/4 **PRIMED 7' | 14'** 



361 11/16 × 2-1/2 PRIMED 7'14' PINE RL



**327** 11/16 × 2-1/4 **PRIMED 7' | 14'** 



315 11/16 x 2-1/2 PRIMED 16' PINE RL



**B300 Baby Windsor**11/16 × 2-1/2 **PRIMED**16'



472 E2E 9/16 × 2-1/2 PRIMED 7'2" | 16' PINE RL 19/32 × 2-1/2 MDF 16'



**452 E2E** 11/16 x 2-1/2 **PRIMED 16'** 



L 452 E1E 11/16 x 2-1/2 PRIMED 16'



**B G212** 11/16 x 2-1/2 **PRIMED 16'** 



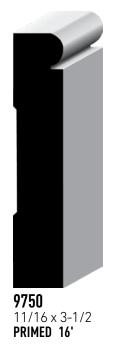






























**B225 Stafford** 11/16 × 3-1/2 **PRIMED 7'2" | 15' | 16'** 



RB3 1 x 3-1/2 MDF 16'



**B200 Windsor** 1-1/16 × 3-1/2 **PRIMED 7'2" | 16'** 



**B100** 11/16 × 4-1/4 **PRIMED 16**'


#### **Base Caps | Base**



163 Base Cap 11/16 × 1-3/8 PRIMED 16' PINE 12' | 16'



164 Base Cap 11/16 × 1-1/8 PRIMED 16' PINE 16'



623 9/16 × 3-1/4 PRIMED 16' PINE RL 1/2 × 3-1/4 MDF 16'



**622** 9/16 x 3-1/2 **PRIMED 16'** 



662 9/16 x 3-1/2 PRIMED 16' PINE RL



PRIMED 16'





PRIMED 16'

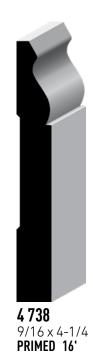














620 9/16 x 4-1/4 PRIMED 16' 1/2 x 4-1/4 MDF 16'






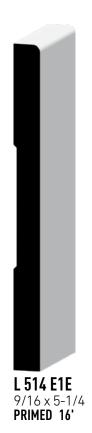


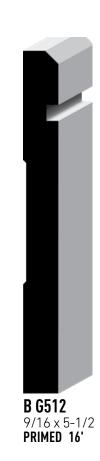




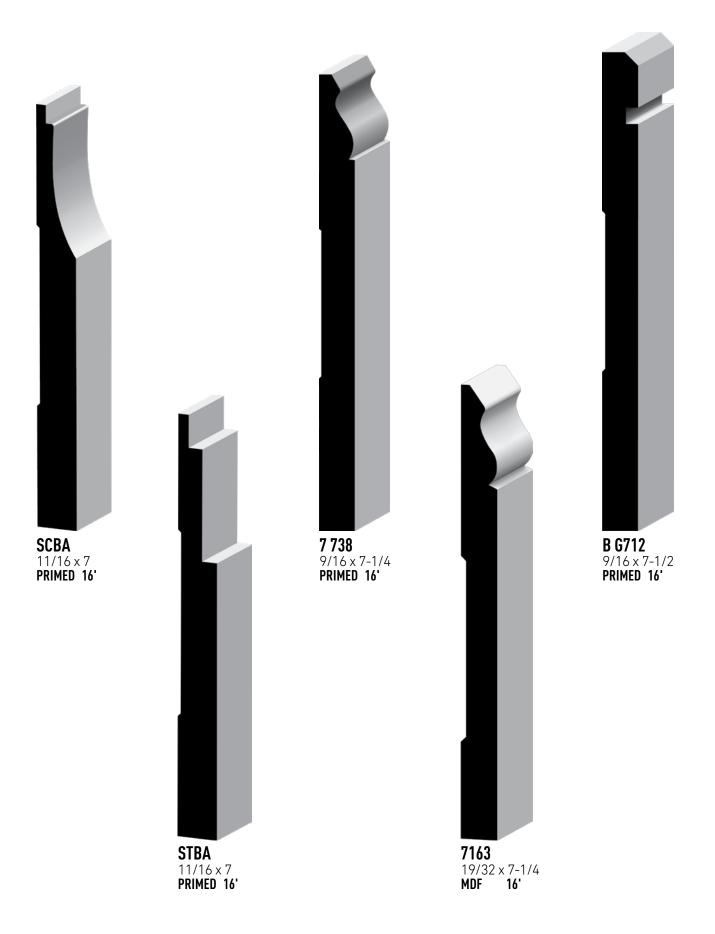




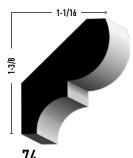




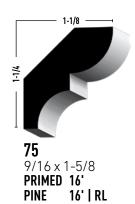


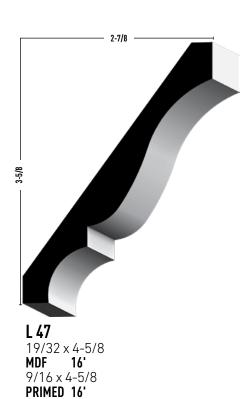


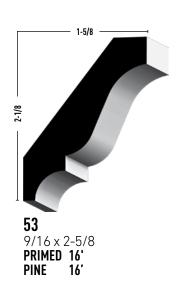
#### Crown

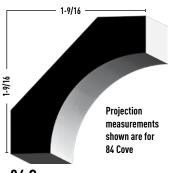


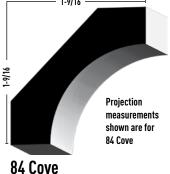
**74** 9/16 x 1-3/4 PINE RL PRIMED 16'







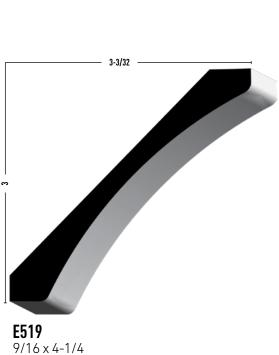






85

9/16 x 2-1/4 PINE RL



L 49

MDF

PINE

19/32 x 3-5/8

9/16 x 3-5/8 **PRIMED 16'** 

16'


RL


- 2-5/8 -


PINE 16'

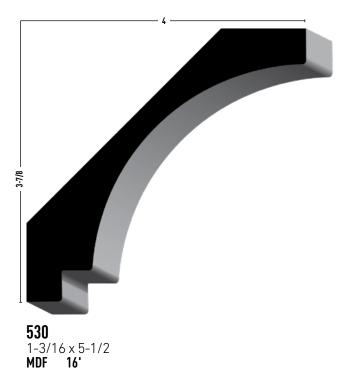
MDF 16'

#### Crown

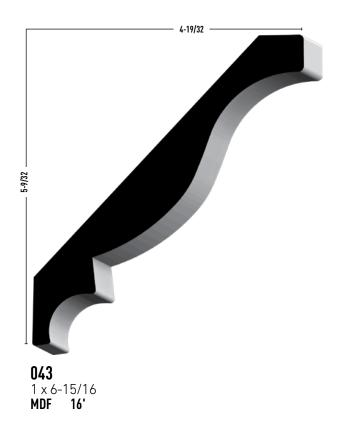


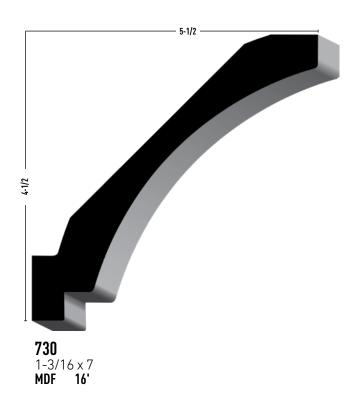


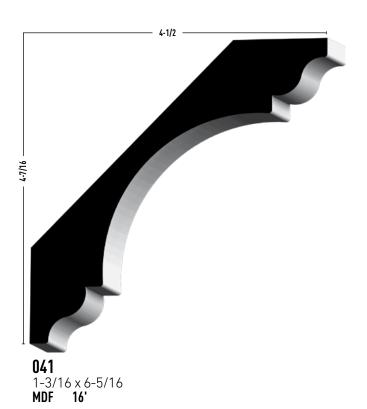


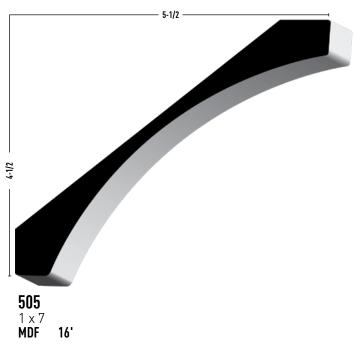


#### Crown










#### Wainscoting | Shiplap






1X6 EC Wainscoting 23/32 x 5-1/2 PRIMED 16' Reversible



SL16 Tongue & Groove Shiplap 11/16 × 5-1/4 MDF 16'



SL16 Nickel Gap Shiplap 5/8×5-1/2 PRIMED 16'







SL18 Tongue & Groove Shiplap 11/16 × 7-1/4 MDF 16'



SL18 Nickel Gap Shiplap 5/8 x 7-1/2 PRIMED 16'

#### **Back Band**



280 Back Band 11/16 x 1-1/8 PRIMED 16'



P 217 Back Band 11/16 x 1-3/4 PRIMED 16'



L CAP EC 1-3/8 x 1-3/4 PRIMED 16'

#### **Stops**



74/ Colonial Stop 3/8 × 1-1/4 PINE 7' | RL PRIMED 7'



**936** 7/16 x 1-3/8 **PRIMED 7** 



Colonial Stop 3/8 x 1-3/8 PINE RL



**876 E1E Craftsman Stop**7/16 × 1-3/8 **PRIMED 16'** 



Craftsman Stop 3/8 × 1-3/8 PRIMED 7' | 8'4"

#### **Wall Rail**

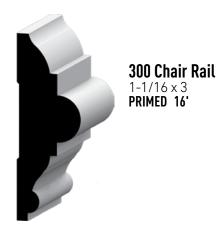
SPINE 16'







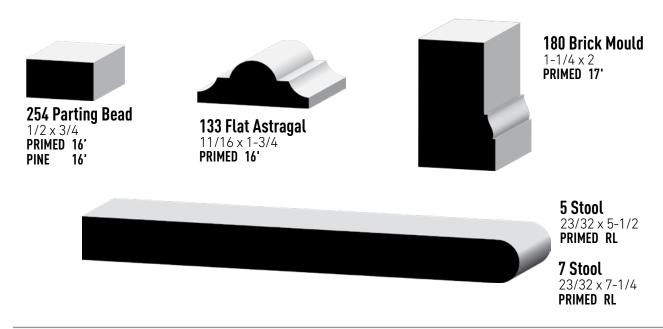
#### **Chair Rails**





**390 Chair Rail** 11/16 × 2-5/8 **PRIMED 16' PINE RL** 

#### Window & Door Misc.



#### **Jambs**

NOVO SKU	LENGTH	SPECIE	DESCRIPTION
4916 68 FJPMD	6'8"	Finger Joint Primed Pine	11/16 X 4-9/16 JAMB PAIR 81BD
458 68 FJPMD	6'8"	Finger Joint Primed Pine	11/16 X 4-5/8 JAMB PAIR 81BD
478 68 FJPMD	6'8"	Finger Joint Primed Pine	11/16 X 4-7/8 FLAT JAMB PAIR 81BD
678 68 FJPMD	6'8"	Finger Joint Primed Pine	11/16 X 6-7/8 FLAT JAMB PAIR 81BD
6916 68 FJPMD	6'8"	Finger Joint Primed Pine	11/16 X 6-9/16 JAMB PAIR 81BD
6916 80 FJPMD	8'	Finger Joint Primed Pine	11/16 X 6-9/16 JAMB PAIR 97BD
X4916 68 PINEL	6'8"	Pine Veneer w/FJ Core	11/16 X 4-9/16 JAMB SIDE 81BD
X6916 68 PINEV	6'8"	Pine Veneer w/FJ Core	11/16 X 6-9/16 JAMB SIDE 81BD

#### **General Purpose**



**103 Quarter Round** 1-1/16 × 1-1/16 PINE RL

105 3/4 x 3/4 PINE RL

106 11/16 × 11/16 PRIMED 16' PINE RL

108 1/2 x 1/2 PINE 16'



**L 254 Craftsman Shoe** 7/16 × 3/4 **PRIMED 16'** 



**B G100 Shoe** 5/8 x 1 **PRIMED 16'** 



**131 Ogee Shoe** 1/2 × 3/4 **PRIMED 16'** 



126 Shoe 1/2 × 3/4 PRIMED 16' PINE 12' | 16'



96 Cove 5/8 × 3/4 PINE 16' OAK RL

**93 Cove** 3/4 x 3/4 PINE RL

100 Cove 11/16 x 11/16 PRIMED 16' PINE 16'



**94 COVE MOULD**21/32 × 1-3/32 **PINE** RL



**995 Chamfer** 3/4 × 3/4 PINE RL



5 263 Lattice 1/4 × 5-1/4 PINE RL L 265 1/4 × 1-3/4 PINE RL L 267 1/4 × 1-3/8 PINE 8' | 16' | RL

**L 268** 1/4 x 1-1/8 **PINE RL** 



**142 Screen Mould**1/4 × 3/4
PINE RL




**204 Corner Guard** 1-5/16 x 1-5/16 **PINE 8'** | **RL** 

**205** 1-1/8 x 1-1/8 **PINE RL** 

**206** 3/4 x 3/4 **PINE RL** 




**L 210 Shingle Mould** 5/8 x 1-5/8 **PRIMED 16'** 



L 233 Closet Pole 1-1/4 Full Round DFIR RL

#### **Columns and Porch Post**



If your project requires decorative support Columns or Porch Posts call us for information. Or check out the styles and products available at:

#### **TURNCRAFT.COM**





#### **Moulding Index**

Pattern	Pg #
41	32
43	32
L 45	31
L 46	31
L 47	30
L 49	30
53	30
74	30
75	30
84	30
85	30
86	30
93	36
94	36
96	36
B G100	10, 36
B100	25
100	36
103	36
105	36
106	36
108	36
126	36
131	36
133	35
142	36
163	26
163E	27
164	26
180	35
B200	25
204	36
205	36
206	36
L 210	36
B G212	11, 22

Pattern	Pg #
P 217	34
B225	25
230	34
231	34
L 233	36
240	34
254	
	35, 36
L 254	10, 36
5 263	36
L 265	36
L 267	36
L 268	36
280	11, 34
CR291	31
294	34
B300	22
300	35
B G312	11, 23
W C312	11, 23
315	22
327	22
351	22
356	22
L 361	24
361	22
366	22
390	35
E 412	24
L 414	10, 26
414E	26
L 432	11, 24
432	24
444A	24
444	24
445A	23
452	11, 22

Pattern	Pg #
L 452	11, 22
472	11, 22
505	10, 32
B G512	10, 28
512E	10, 28
L 514	10, 28
WB514	10, 28
E 519	10, 30
530	31
535	25
545	28
L 618	27
620	27
622	26
623	26
660	27
662	26
682	23
B G712	10, 29
712	26
730	32
738	27
4 738	27
7 738	29
750	26
750W	28
876	34
886	34
936	34
946	34
947	34
995	36
7163	29
9750	23
1X6 EC	33
5 ST00L	35

Pattern	Pg #
7 ST00L	35
L CAP EC	33, 34
RB3	25
SCBA	10, 29
SCCA	11, 23
SL16	33
SL18	33
STBA	10, 29
STCA	11, 23

See Page 12-14 for <b>Decorative Accessories</b>
See Page 15 for <b>BuildUps</b>
See Page 18 for <b>Boards</b>
See Pages 19-21 for <b>Sheet Goods</b>
See Page 35 for <b>Jambs</b>
See Page 37 for <b>Columns</b>

#### **Quality Products**



#### **Mouldings**

- Softwood Mouldings
- Hardwood Mouldings
- Block
- Flexible Mouldings



# NOVO Building Products



#### Boards

- Softwood Board
- Hardwood Boards
- S4S & EaseEdged
- Unfinished
   Primed

NOVO Building Products



#### **Stair Parts**

- Wood & Iron Balusters & Newels
- Post to Post Components
- Over the Post Components
- Stock, Special Order, Custom

#### Cable Systems/Panel Systems

- Marine Grade 316 Stainless Steel
- Swageless Cable Fittings
- Newels Presized & Predrilled
- Preassembled Panels
- Options for Open Tread, Kneewall & Level Run
- Five rake and 7 level panel widths





#### NOVO SHEET GOODS PROGRAM

- Premium Sheets For Hundreds Of Interior Applications
- Wide Selection of SKU Offerings
- Delivered On Your Next Truck Along With Your Moulding And Millwork

NOVO Building Products



#### Columns

- Architectural Wood
- Wood Colonia
- Polv-Classic
- Poly-Classic
   DuraGlass Square
- Poly-Classic Craftsman
- Wood Porch Posts



#### **Decorative Millwork**

- Decorative Wood Mouldings
- Mantels Wood Reams
- Decorative Risers
- Stained Boards


#### ORNAMENTAL

– DECORATIVE MILLWORK





Explore our comprehensive collections of mouldings, stair parts, boards, and exterior millwork as well as find inspiration for every room in the home.



#### **Amherst Distribution Center**

1 Bon Terrain Dr. Amherst, NH 03031

P: 800.253.9000 | F: 800.748.7670

© 2023 NOVOBP, Amherst (Rev. 12/23)

NOVO reserves the right to make changes to the products listed in this catalog without notice and without responsibility for existing units. Drawings may not be to exact scale.

> For more information scan to visit NOVOBP.COM

